# Ben Franklin High School EOP

## **Program Information**

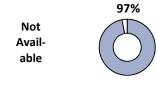
Governance District Program Type Adult Diploma

Address 540 N 13th St Grade Range 9-12
Philadelphia, PA 19123 Total Enrollment 264

Phone 215-400-7600 Average Daily Membership 144

Website https://www.philasd.org/opportunitynetwork/benjamin-franklin-high-school-eop/

### **Student Demographics**



Low-Income





English Language



sh Has an IEP



Pregnant or Parenting\*



Justice-Involved\*



Homeless\*

%	of	Metr	ics	by
Per	fo	rman	се	Tier

2019-2020\*\*

2020-2021\*\*

2021-2022

Performance Tier	2019-2020**	2020-2021**	2021-2022
Overall	43%		50% Achieving
Exceptional	14%	10%	38%
Target	29%	20%	13%
Near Target	14%	10%	0%
Did Not Meet	43%	60%	50%
Total Eligible Metrics	(10)	(7)	(8)

<sup>\*\*</sup>Schools shifted to virtual learning for the last few months of the 2019-2020 academic year and were entirely virtual in 2020-2021. As a result, summary metrics may not be comparable across years. Schools eligible for less than half of metrics do not receive an overall score.

### Program was eligible for 8 of 13 metrics

# **Northeast High School EOP**

## **Program Information**

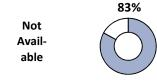
Governance District Program Type Adult Diploma

Address 1601 Cottman Ave Grade Range 9-12
Philadelphia, PA 19111 Total Enrollment 276

Phone 215-400-3200 Average Daily Membership 150

Website https://www.philasd.org/opportunitynetwork/northeast-high-school-eop/


### **Student Demographics**







English Language



lish Has an IEP



Pregnant or Parenting\*



Justice-Involved\*



Homeless\*

%	of	Metrics	by
Per	fo	rmance	Tier

2019-2020\*\*

2020-2021\*\*

2021-2022

Performance Tier			
Overall	40%		40% Approaching
Exceptional	40%	10%	20%
Target	0%	10%	20%
Near Target	40%	10%	10%
Did Not Meet	20%	70%	50%
Total Eligible Metrics	(10)	(5)	(10)

<sup>\*\*</sup>Schools shifted to virtual learning for the last few months of the 2019-2020 academic year and were entirely virtual in 2020-2021. As a result, summary metrics may not be comparable across years. Schools eligible for less than half of metrics do not receive an overall score.

## Program was eligible for 10 of 13 metrics

# South Philadelphia High School EOP

## **Program Information**

Governance District Program Type Adult Diploma

Address 2101 S Broad St Grade Range 9-12 Philadelphia, PA 19148 Total Enrollment 139

Phone 215-400-8400 Average Daily Membership 92

Website https://www.philasd.org/opportunitynetwork/south-philadelphia-high-school-eop/

### **Student Demographics**















Low-Income

Black/Hispanic

English Language

Has an IEP

Pregnant or Parenting\*

Justice-Involved\*

Homeless\*

%	of	Metrics	by
Per	fo	rmance	Tier

2040 2020\*\*

2020 2024\*\*

2024 2022

Performance Tier	2019-2020**	2020-2021**	2021-2022
Overall	28%		50% Achieving
Exceptional	14%	10%	20%
Target	14%	20%	30%
Near Target	43%	10%	0%
Did Not Meet	29%	60%	50%
Total Eligible Metrics	(10)	(7)	(10)

<sup>\*\*</sup>Schools shifted to virtual learning for the last few months of the 2019-2020 academic year and were entirely virtual in 2020-2021. As a result, summary metrics may not be comparable across years. Schools eligible for less than half of metrics do not receive an overall score.

### Program was eligible for 10 of 13 metrics

# **One Bright Ray Mansion Evening**

## **Program Information**

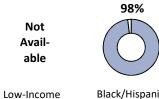
Governance Contracted Program Type Adult Diploma

Address 3133 Ridge Ave Grade Range 9-12 Philadelphia, PA 19121 204 **Total Enrollment** 

Phone 215-999-3110 Average Daily Membership 147

Website https://www.onebrightraycommunity.org/obr-team/mansion-adult-campus/

### **Student Demographics**













Black/Hispanic

English Language

Has an IEP

Pregnant or Parenting\*

Justice-Involved\*

Homeless\*

%	of	M	etr	ics	by
Per	foi	rm	an	се	Tier

2019-2020\*\*

2020-2024\*\*

2021-2022

Performance Tier	2019-2020**	2020-2021**	2021-2022
Overall	72%		25% Approaching
Exceptional	29%	30%	13%
Target	43%	10%	13%
Near Target	14%	10%	0%
Did Not Meet	14%	50%	75%
Total Eligible Metrics	(10)	(7)	(8)

<sup>\*\*</sup>Schools shifted to virtual learning for the last few months of the 2019-2020 academic year and were entirely virtual in 2020-2021. As a result, summary metrics may not be comparable across years. Schools eligible for less than half of metrics do not receive an overall score.

### Program was eligible for 8 of 13 metrics