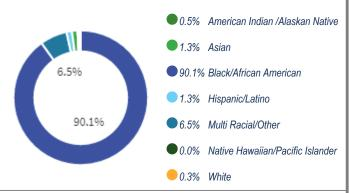


WILLIAM L. SAYRE HIGH SCHOOL

2020-21 SCHOOL PROGRESS REPORT ON EDUCATION AND EQUITY

School Code | 1100 Sector | District Network | Network 13
Principal Name | Ms Jamie Eberle
Address | 5800 Walnut St
Phone | 215-400-7800 Website | philasd.org/sayre
Report Type | High School Grades in Report | 9-12
Admissions Category | Neighborhood
Turnaround Model | N/A
Receives Non-HS Report | No
Oct 1 Enrollment | 384

Student Enrollment and Demographics



442

Total Number of students Served for 10+ Days Over the Year

39.3%

% Students with IEPs

1.6%

% English Learners

82.8%

% Economically Disadvantaged

SPREE Key Metrics - HS Report

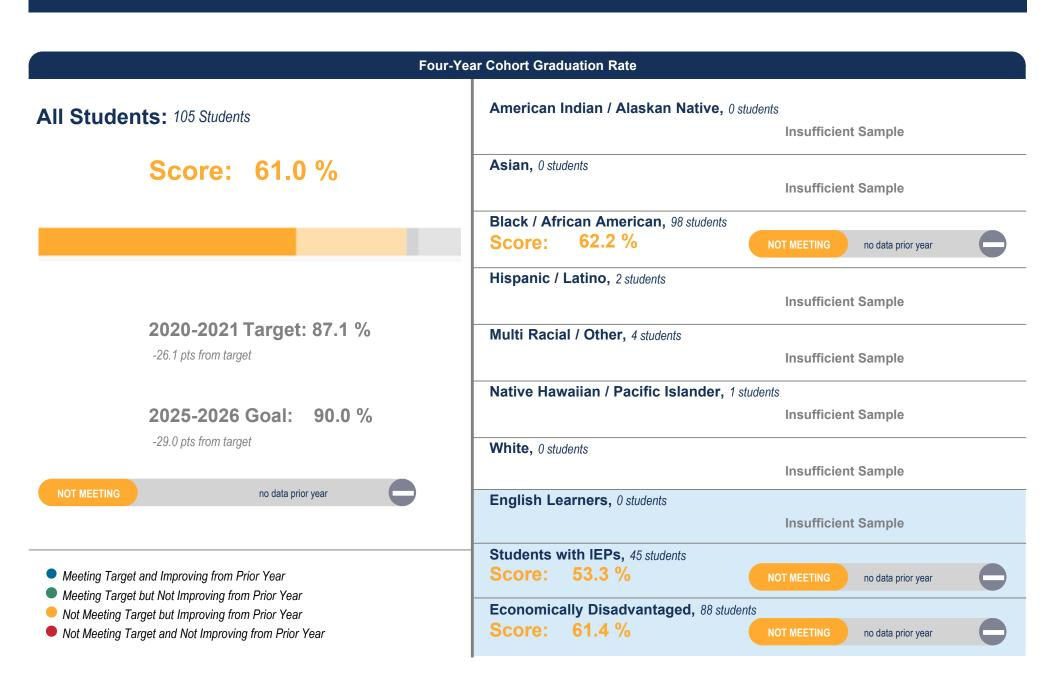
Key Metric	Performance Tier		
Proficiency - Keystone Algebra 1, Biology, and Literature	Data Not Available Due to COVID-19 for SY2020-2021		
Growth - Keystone Algebra 1	Data Not Available Due to COVID-19 for SY2020-2021		
Growth - Keystone Biology	Data Not Available Due to COVID-19 for SY2020-2021		
Growth - Keystone Literature	Data Not Available Due to COVID-19 for SY2020-2021		
Growth - English Learners	Data Not Available Due to COVID-19 for SY2020-2021		
Career and Technical Education - Meeting Industry Standards	Data Not Available Due to COVID-19 for SY2020-2021		
Graduation Rate - Four-Year Cohort	Not Meeting		
Survey - Climate Score	Not Meeting		
Survey - Instruction Score	Not Meeting		
Attendance - 95% or more of days	Not Meeting		
Attendance - 90% or more of days	Not Meeting		
Survey - Relationship Score	Not Meeting		
Suspensions - Zero Out-of-School	Data Unavailable for SY2020-2021		

Due to COVID-19 related school closures and modified testing schedules, there was insufficient state assessment and growth data for SY2020-21 accountability reporting.

College & Career: Every Student Graduates Ready for College and Careers

Graduation and College Readiness

School Code| 1100 School Name| William L. Sayre High School



College & Career: Every Student Graduates Ready for College and Careers

Graduation and College Readiness

School Code| 1100 School Name| William L. Sayre High School

AP, IB, or Dual Enrollment Courses Metrics

% of Students Meeting Standard on AP Exam, on IB Exam, or in % of Students Participating but Not Dual Enrollment Courses by End of

12th Grade

1 out of 86 students

Passing AP, IB, Dual Enrollment by the End of 12th Grade

6 out of 86 students

% of Students Not Participating in AP, IB, or Dual Enrollment by the End of 12th Grade

91.9 %

79 out of 86 students

Other Key Metrics

Ninth-Grade On-Track Rate

66.3 %

53 out of 80 students

First-Fall Matriculation

25.7 %

19 out of 74 students

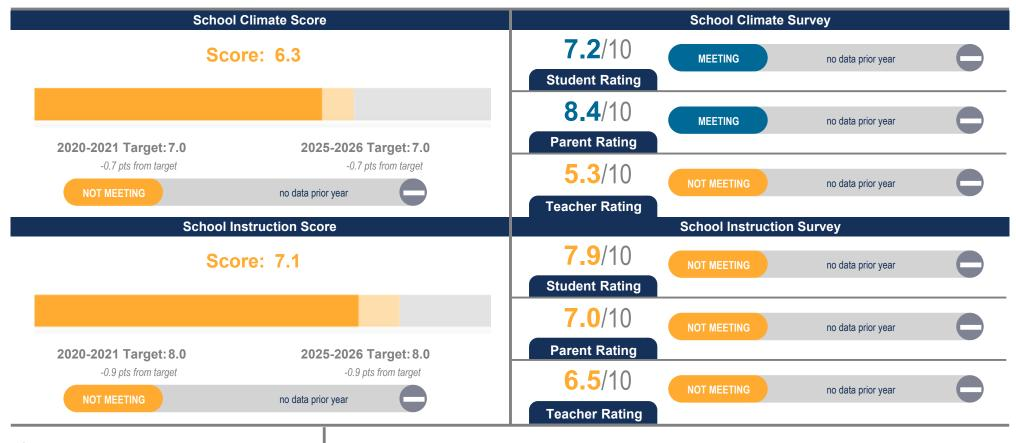
% of Students Completing the FAFSA by End of 12th Grade

Data Unavailable

Guardrail 1 - Welcoming and Supportive Schools

School Code| 1100 School Name| William L. Sayre High School

Guardrail 1: Every school will be a safe, welcoming and healthy place where our students, staff and community want to be and learn each day. This means that our schools will be: 1) environmentally safe and clean; and 2) spaces with inclusive climates that provide students with access to robust social, emotional, and mental health supports.



- Meeting Target and Improving from Prior Year
- Meeting Target but Not Improving from Prior Year
- Not Meeting Target but Improving from Prior Year
- Not Meeting Target and Not Improving from Prior Year



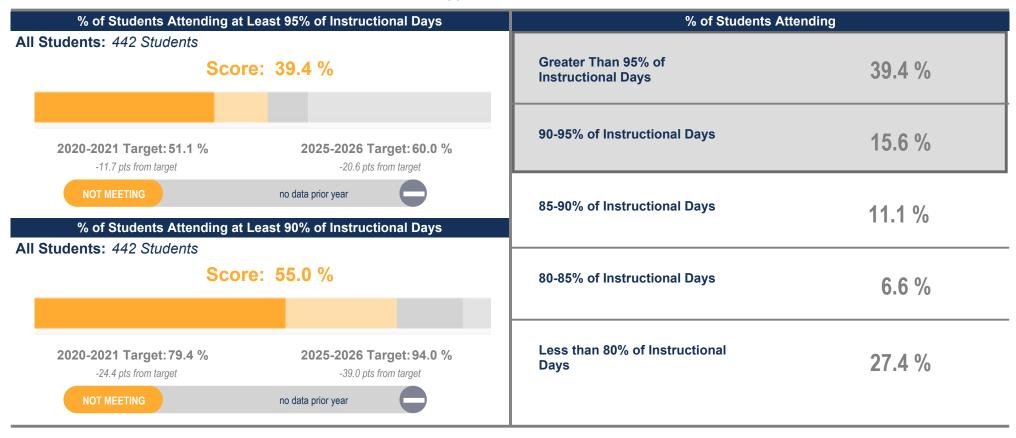
Yes

School Has at Least 2 Behavioral/Mental Health Support FTEs per 500 Students

Guardrail 1 - Welcoming and Supportive Schools

School Code| 1100 School Name| William L. Sayre High School

Guardrail 1: Every school will be a safe, welcoming and healthy place where our students, staff and community want to be and learn each day. This means that our schools will be: 1) environmentally safe and clean; and 2) spaces with inclusive climates that provide students with access to robust social, emotional, and mental health supports.



- Meeting Target and Improving from Prior Year
- Meeting Target but Not Improving from Prior Year
- Not Meeting Target but Improving from Prior Year
- Not Meeting Target and Not Improving from Prior Year

Guardrail 2 - Enriching and Well-rounded School Experiences

Guardrail 3 - Partnering with Parents / Family Members

School Code| 1100 School Name| William L. Sayre High School

Guardrail 2: Every student will have a well-rounded education with co-curricular opportunities, including arts and athletics, integrated into the school experience.

Guardrail 3: Every parent and guardian will be welcomed and encouraged to be partners in their child's school community.

% of Students Participating in Co-Curricular/Athletics Activities **School Relationship Score** Score: 7.1 % of Students Participating in Co-Curricular/Athletics Activities 2020-2021 Target: 8.0 Data Unavailable -0.9 pts from target **NOT MEETING** no data prior year **Additional Metrics** Yes School Has a SAC/Parent Advisory Group Yes Meeting Target and Improving from Prior Year School Has a SAC/Parent Advisory Meeting Target but Not Improving from Prior Year Group That Meets Regularly Not Meeting Target but Improving from Prior Year Not Meeting Target and Not Improving from Prior Year Number of SAC/Parent Advisory Group Meetings

Guardrail 4 - Addressing Racist Practices School Code | 1100 School Name | William L. Sayre High School

Guardrail 4: Our students' potential will not be limited by practices that perpetuate systemic racism and hinder student achievement.

	Suspensi	on Disproportio	onality	% of Students Receiving Zero Out-of-School Suspensions		
	% of Enr (Total En		% of Suspensions Given to Each Subgroup	All Students:		
All Students		(442)				
American Indian / Alaskan Native	0.5 %	(2)	Data Unavailable			
Asian	1.3 %	(5)	Data Unavailable	Data Unavailable		
Black / African American	90.1 %	(346)	Data Unavailable			
Hispanic / Latino	1.3 %	(5)	Data Unavailable			
Multi Racial / Other	6.5 %	(25)	Data Unavailable	Disproportionality i	in AP, IB, and Dual Enrollmer	nt Course Particination
Native Hawaiian / Pacific Islander	0.0 %	(0)	Data Unavailable	Disproportionality i		
White	0.3 %	(1)	Data Unavailable	All Students	Black / African American	Hispanic / Latino
English Learners	1.6 %	(6)	Data Unavailable	10.5 %	9.9 %	50.0 %
Students with IEPs	39.3 %	(151)	Data Unavailable	 Meeting Target and Improving from Prior Year Meeting Target but Not Improving from Prior Year Not Meeting Target but Improving from Prior Year Not Meeting Target and Not Improving from Prior Year 		
Economically Disadvantaged	82.8 %	(318)	Data Unavailable			