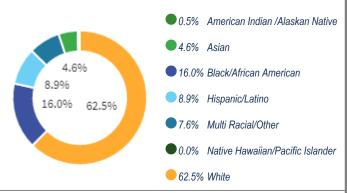


# PHILADELPHIA ACADEMY CHARTER SCHOOL

## 2020-21 SCHOOL PROGRESS REPORT ON EDUCATION AND EQUITY

School Code | 3322 Sector | Charter Network | Charters Principal Name | Address | 11000 Roosevelt Blvd
Phone | 215-676-8320 Website | philadelphiaacademy.org
Report Type | High School Grades in Report | 9-12
Admissions Category | Citywide
Turnaround Model | N/A
Receives Non-HS Report | Yes
Oct 1 Enrollment | 437

#### **Student Enrollment and Demographics**



437

Total Number of students Served for 10+ Days Over the Year

24.5%

% Students with IEPs

2.3%

% English Learners

42.1%

% Economically Disadvantaged

### **SPREE Key Metrics - HS Report**

Key Metric	Performance Tier		
Proficiency - Keystone Algebra 1, Biology, and Literature	Data Not Available Due to COVID-19 for SY2020-2021		
Growth - Keystone Algebra 1	Data Not Available Due to COVID-19 for SY2020-2021		
Growth - Keystone Biology	Data Not Available Due to COVID-19 for SY2020-2021		
Growth - Keystone Literature	Data Not Available Due to COVID-19 for SY2020-2021		
Growth - English Learners	Data Not Available Due to COVID-19 for SY2020-2021		
Career and Technical Education - Meeting Industry Standards	Data Not Available Due to COVID-19 for SY2020-2021		
Graduation Rate - Four-Year Cohort	Meeting		
Survey - Climate Score	Meeting		
Survey - Instruction Score	Meeting		
Attendance - 95% or more of days	Meeting		
Attendance - 90% or more of days	Not Meeting		
Survey - Relationship Score	Meeting		
Suspensions - Zero Out-of-School	Data Unavailable for SY2020-2021		

Due to COVID-19 related school closures and modified testing schedules, there was insufficient state assessment and growth data for SY2020-21 accountability reporting.

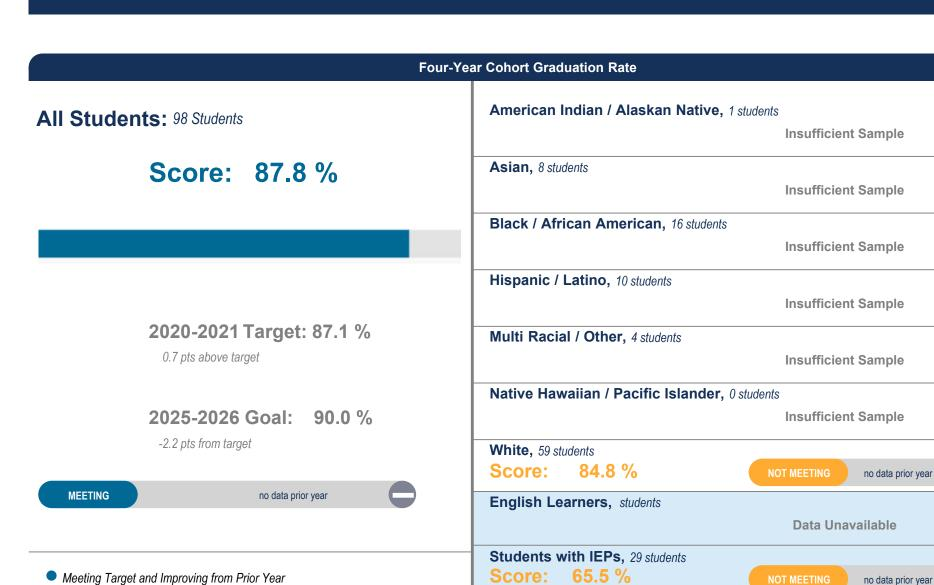
### College & Career: Every Student Graduates Ready for College and Careers

#### **Graduation and College Readiness**

Meeting Target but Not Improving from Prior Year

Not Meeting Target but Improving from Prior Year
 Not Meeting Target and Not Improving from Prior Year

School Code| 3322 School Name| Philadelphia Academy Charter School



**Economically Disadvantaged,** students

**Data Unavailable** 

### College & Career: Every Student Graduates Ready for College and Careers

#### **Graduation and College Readiness**

School Code| 3322 School Name| Philadelphia Academy Charter School

#### AP, IB, or Dual Enrollment Courses Metrics

% of Students Meeting Standard
on AP Exam, on IB Exam, or in
Dual Enrollment Courses by End of
12th Grade

% of Students Participating but Not
Passing AP, IB, Dual Enrollment by
the End of 12th Grade

**14.3** %

**15.3** %

% of Students Not Participating in AP, IB, or Dual Enrollment by the End of 12th Grade

**70.4 %** 69 out of 98 students

Other Key Metrics

Ninth-Grade On-Track Rate

94.4 %

102 out of 108 students

First-Fall Matriculation

**51.7 %** 45 out of 87 students

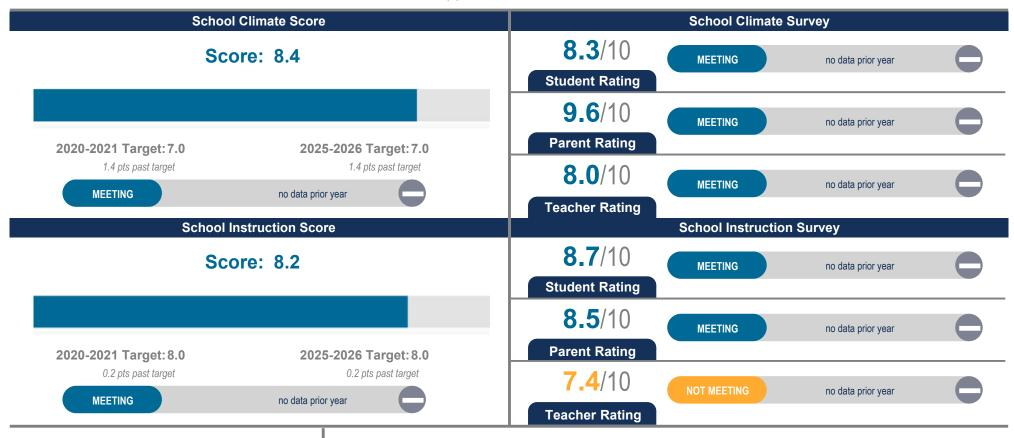
% of Students Completing the FAFSA by End of 12th Grade

**Data Unavailable** 

**Guardrail 1 - Welcoming and Supportive Schools** 

School Code| 3322 School Name| Philadelphia Academy Charter School

**Guardrail 1:** Every school will be a safe, welcoming and healthy place where our students, staff and community want to be and learn each day. This means that our schools will be: 1) environmentally safe and clean; and 2) spaces with inclusive climates that provide students with access to robust social, emotional, and mental health supports.



- Meeting Target and Improving from Prior Year
- Meeting Target but Not Improving from Prior Year
- Not Meeting Target but Improving from Prior Year
- Not Meeting Target and Not Improving from Prior Year



School Has at Least 2 Behavioral/Mental Health Support FTEs per 500 Students

**Guardrail 1 - Welcoming and Supportive Schools** 

School Code| 3322 School Name| Philadelphia Academy Charter School

**Guardrail 1:** Every school will be a safe, welcoming and healthy place where our students, staff and community want to be and learn each day. This means that our schools will be: 1) environmentally safe and clean; and 2) spaces with inclusive climates that provide students with access to robust social, emotional, and mental health supports.

% of Students Attending at tudents: 437 Students	Least 95% of Instructional Days	% of Students At	tending
Scor	e: 55.6 %	Greater Than 95% of Instructional Days	55.6 %
2020-2021 Target: 51.1 %  4.5 pts past target	2025-2026 Target: 60.0 % -4.4 pts from target	90-95% of Instructional Days	18.8 %
MEETING	no data prior year  Least 90% of Instructional Days	85-90% of Instructional Days	8.9 %
tudents: 437 Students	-		
Scor	e: 74.4 %	80-85% of Instructional Days	6.0 %
<b>2020-2021 Target: 79.4 %</b> -5.0 pts from target	<b>2025-2026 Target: 94.0 %</b> -19.6 pts from target	Less than 80% of Instructional Days	10.8 %
NOT MEETING	no data prior year		

- Meeting Target and Improving from Prior Year
- Meeting Target but Not Improving from Prior Year
- Not Meeting Target but Improving from Prior Year
- Not Meeting Target and Not Improving from Prior Year

Guardrail 2 - Enriching and Well-rounded School Experiences

Guardrail 3 - Partnering with Parents / Family Members

School Code| 3322 School Name| Philadelphia Academy Charter School

**Guardrail 2:** Every student will have a well-rounded education with co-curricular opportunities, including arts and athletics, integrated into the school experience.

**Guardrail 3:** Every parent and guardian will be welcomed and encouraged to be partners in their child's school community.

% of Students Participating in Co-Curricular/Athletics Activities **School Relationship Score Score: 8.8** % of Students Participating in Co-Curricular/Athletics Activities 2020-2021 Target: 8.0 Data Unavailable 0.8 pts from target MEETING no data prior year **Additional Metrics** Data Unavailable School Has a SAC/Parent Advisory Group Data Unavailable Meeting Target and Improving from Prior Year School Has a SAC/Parent Advisory Meeting Target but Not Improving from Prior Year Group That Meets Regularly Not Meeting Target but Improving from Prior Year Not Meeting Target and Not Improving from Prior Year **Data Unavailable** Number of SAC/Parent Advisory Group Meetings

Guardrail 4 - Addressing Racist Practices
School Code | 3322 School Name | Philadelphia Academy Charter School

Guardrail 4: Our students' potential will not be limited by practices that perpetuate systemic racism and hinder student achievement.

	Suspensi	on Disproportio	nality	% of Students Receiving Zero Out-of-School Suspensions		
	% of Enr (Total Enr		% of Suspensions Given to Each Subgroup	All Students:		
All Students		(437)				
American Indian / Alaskan Native	0.5 %	(2)	Data Unavailable			
Asian	4.6 %	(20)	Data Unavailable	Data Unavailable		
Black / African American	16.0 %	(70)	Data Unavailable			
Hispanic / Latino	8.9 %	(39)	Data Unavailable			
Multi Racial / Other	7.6 %	(33)	Data Unavailable	Disproportionality in	n AP, IB, and Dual Enrollmer	ot Course Participation
Native Hawaiian / Pacific Islander	0.0 %	(0)	Data Unavailable	Dioproportionality in		
White	62.5 %	(273)	Data Unavailable	All Students	Black / African American	Hispanic / Latino
English Learners	2.3 %	(10)	Data Unavailable	31.6 %	5.9 %	20.0 %
Students with IEPs	24.5 %	(107)	Data Unavailable	<ul> <li>Meeting Target and Improving from Prior Year</li> <li>Meeting Target but Not Improving from Prior Year</li> <li>Not Meeting Target but Improving from Prior Year</li> <li>Not Meeting Target and Not Improving from Prior Year</li> </ul>		
Economically Disadvantaged	42.1 %	(184)	Data Unavailable			