

FOUNDATIONS CHARTER SCHOOL

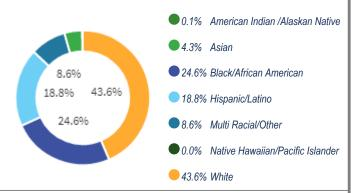
2020-21 SCHOOL PROGRESS REPORT ON EDUCATION AND EQUITY

School Code | 3334 Sector | Charter Network | Charters Principal Name | -

Address | 8001 Torresdale Ave
Phone | 215-624-8100 Website | nfcsonline.org
Report Type | High School Grades in Report | 9-12
Admissions Category | Citywide With Criteria
Turnaround Model | N/A

Receives Non-HS Report | Yes Oct 1 Enrollment | 784

Student Enrollment and Demographics



794

Total Number of students Served for 10+ Days Over the Year

14.5%

% Students with IEPs

1.5%

% English Learners

64.9%

% Economically Disadvantaged

SPREE Key Metrics - HS Report

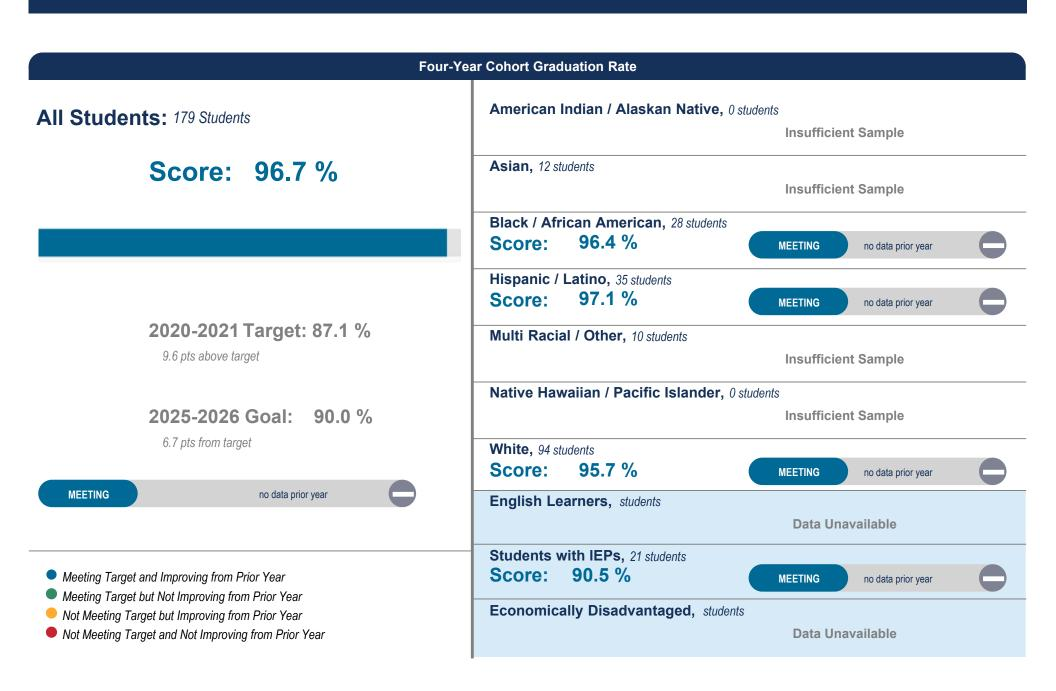
Key Metric	Performance Tier		
Proficiency - Keystone Algebra 1, Biology, and Literature	Data Not Available Due to COVID-19 for SY2020-2021		
Growth - Keystone Algebra 1	Data Not Available Due to COVID-19 for SY2020-2021		
Growth - Keystone Biology	Data Not Available Due to COVID-19 for SY2020-2021		
Growth - Keystone Literature	Data Not Available Due to COVID-19 for SY2020-2021		
Growth - English Learners	Data Not Available Due to COVID-19 for SY2020-2021		
Career and Technical Education - Meeting Industry Standards	Data Not Available Due to COVID-19 for SY2020-2021		
Graduation Rate - Four-Year Cohort	Meeting		
Survey - Climate Score	Insufficient Sample for SY2020-2021		
Survey - Instruction Score	Insufficient Sample for SY2020-2021		
Attendance - 95% or more of days	Meeting		
Attendance - 90% or more of days	Meeting		
Survey - Relationship Score	Insufficient Sample for SY2020-2021		
Suspensions - Zero Out-of-School	Data Unavailable for SY2020-2021		

Due to COVID-19 related school closures and modified testing schedules, there was insufficient state assessment and growth data for SY2020-21 accountability reporting.

College & Career: Every Student Graduates Ready for College and Careers

Graduation and College Readiness

School Code| 3334 School Name| New Foundations Charter School



College & Career: Every Student Graduates Ready for College and Careers

Graduation and College Readiness

School Code| 3334 School Name| New Foundations Charter School

AP, IB, or Dual Enrollment Courses Metrics

% of Students Meeting Standard on AP Exam, on IB Exam, or in Dual Enrollment Courses by End of 12th Grade

11.7 %

19 out of 163 students

% of Students Participating but Not Passing AP, IB, Dual Enrollment by the End of 12th Grade

6.8 %

11 out of 163 students

% of Students Not Participating in AP, IB, or Dual Enrollment by the End of 12th Grade

81.6 %

133 out of 163 students

Other Key Metrics

Ninth-Grade On-Track Rate

55.8 %

92 out of 165 students

First-Fall Matriculation

59.2 %

109 out of 184 students

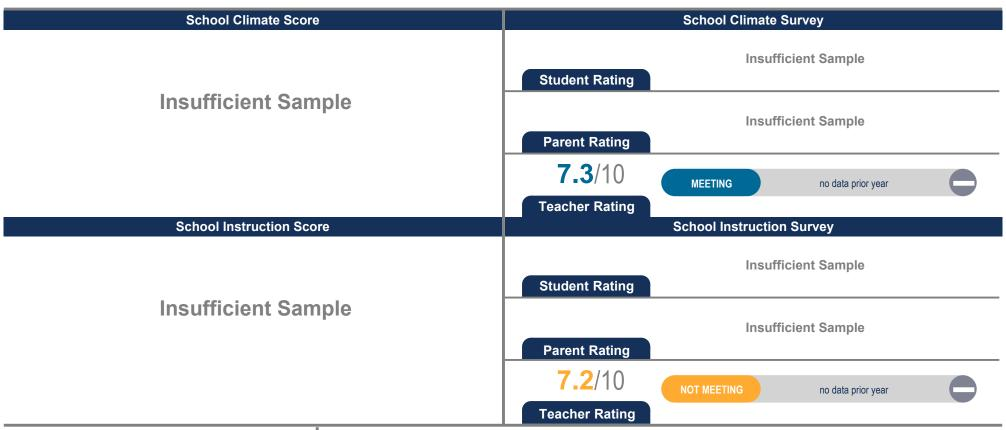
% of Students Completing the FAFSA by End of 12th Grade

Data Unavailable

Guardrail 1 - Welcoming and Supportive Schools

School Code| 3334 School Name| New Foundations Charter School

Guardrail 1: Every school will be a safe, welcoming and healthy place where our students, staff and community want to be and learn each day. This means that our schools will be: 1) environmentally safe and clean; and 2) spaces with inclusive climates that provide students with access to robust social, emotional, and mental health supports.



- Meeting Target and Improving from Prior Year
- Meeting Target but Not Improving from Prior Year
- Not Meeting Target but Improving from Prior Year
- Not Meeting Target and Not Improving from Prior Year



School Has at Least 2 Behavioral/Mental Health Support FTEs per 500 Students

Guardrail 1 - Welcoming and Supportive Schools

School Code| 3334 School Name| New Foundations Charter School

Guardrail 1: Every school will be a safe, welcoming and healthy place where our students, staff and community want to be and learn each day. This means that our schools will be: 1) environmentally safe and clean; and 2) spaces with inclusive climates that provide students with access to robust social, emotional, and mental health supports.

% of Students Attending at L Students: 794 Students	east 95% of Instructional Days	% of Students Attending		
Score	e: 85.1 %	Greater Than 95% of Instructional Days	85.1 %	
2020-2021 Target: 51.1 % 34.0 pts past target	2025-2026 Target: 60.0 % 25.1 pts past target	90-95% of Instructional Days	6.8 %	
MEETING	no data prior year Least 90% of Instructional Days	85-90% of Instructional Days	2.1 %	
Students: 794 Students				
Score	e: 91.9 %	80-85% of Instructional Days	2.0 %	
2020-2021 Target: 79.4 % 12.5 pts past target	2025-2026 Target: 94.0 % -2.1 pts from target	Less than 80% of Instructional Days	3.9 %	
MEETING	no data prior year			

- Meeting Target and Improving from Prior Year
- Meeting Target but Not Improving from Prior Year
- Not Meeting Target but Improving from Prior Year
- Not Meeting Target and Not Improving from Prior Year

Guardrail 2 - Enriching and Well-rounded School Experiences

Guardrail 3 - Partnering with Parents / Family Members

School Code | 3334 School Name | New Foundations Charter School

Guardrail 2: Every student will have a well-rounded education with co-curricular opportunities, including arts and athletics, integrated into the school experience.

Guardrail 3: Every parent and guardian will be welcomed and encouraged to be partners in their child's school community.

% of Students Participating in Co-Curricular/Athletics Activities	School Relationship Score		
% of Students Participating in Co- Curricular/Athletics Activities Data Unavailable	Insufficient Sample		
	Additional Metrics		
	Data Unavailable		
	School Has a SAC/Parent Advisory Group		
Martine Toward and Investment from Drive Verse	Data Unavailable		
 Meeting Target and Improving from Prior Year Meeting Target but Not Improving from Prior Year Not Meeting Target but Improving from Prior Year 	School Has a SAC/Parent Advisory Group That Meets Regularly		
Not Meeting Target and Not Improving from Prior Year Not Meeting Target and Not Improving from Prior Year	Data Unavailable		
	Number of SAC/Parent Advisory Group Meetings		

Guardrail 4 - Addressing Racist Practices School Code| 3334 School Name| New Foundations Charter School

Guardrail 4: Our students' potential will not be limited by practices that perpetuate systemic racism and hinder student achievement.

	Suspension Disproportionality			% of Students Receiving Zero Out-of-School Suspensions		
	% of Enr (Total En		% of Suspensions Given to Each Subgroup	All Students:		
All Students		(794)				
American Indian / Alaskan Native	0.1 %	(1)	Data Unavailable			
Asian	4.3 %	(34)	Data Unavailable	Data Unavailable		
Black / African American	24.6 %	(193)	Data Unavailable			
Hispanic / Latino	18.8 %	(147)	Data Unavailable			
Multi Racial / Other	8.6 %	(67)	Data Unavailable	Disproportionality i	n AP, IB, and Dual Enrollmer	nt Course Participation
Native Hawaiian / Pacific Islander	0.0 %	(0)	Data Unavailable	Dioproportionality		
White	43.6 %	(342)	Data Unavailable	All Students	Black / African American	Hispanic / Latino
English Learners	1.5 %	(12)	Data Unavailable	16.6 %	8.0 %	9.4 %
Students with IEPs	14.5 %	(114)	Data Unavailable	 Meeting Target and Improving from Prior Year Meeting Target but Not Improving from Prior Year Not Meeting Target but Improving from Prior Year Not Meeting Target and Not Improving from Prior Year 		
Economically Disadvantaged	64.9 %	(509)	Data Unavailable			