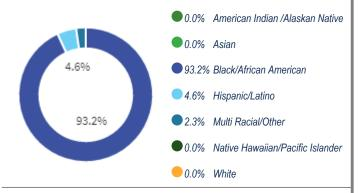


PEOPLE FOR PEOPLE CHARTER SCHOOL

2020-21 SCHOOL PROGRESS REPORT ON EDUCATION AND EQUITY

School Code | 3335 Sector | Charter Network | Charters Principal Name | Address | 800 N Broad St
Phone | 215-763-7060 Website | pfpcs.org
Report Type | High School Grades in Report | 11-12
Admissions Category | Citywide
Turnaround Model | N/A
Receives Non-HS Report | Yes
Oct 1 Enrollment | 44

Student Enrollment and Demographics



44

Total Number of students Served for 10+ Days Over the Year

20.5%

% Students with IEPs

0.0%

% English Learners

86.4%

% Economically Disadvantaged

SPREE Key Metrics - HS Report

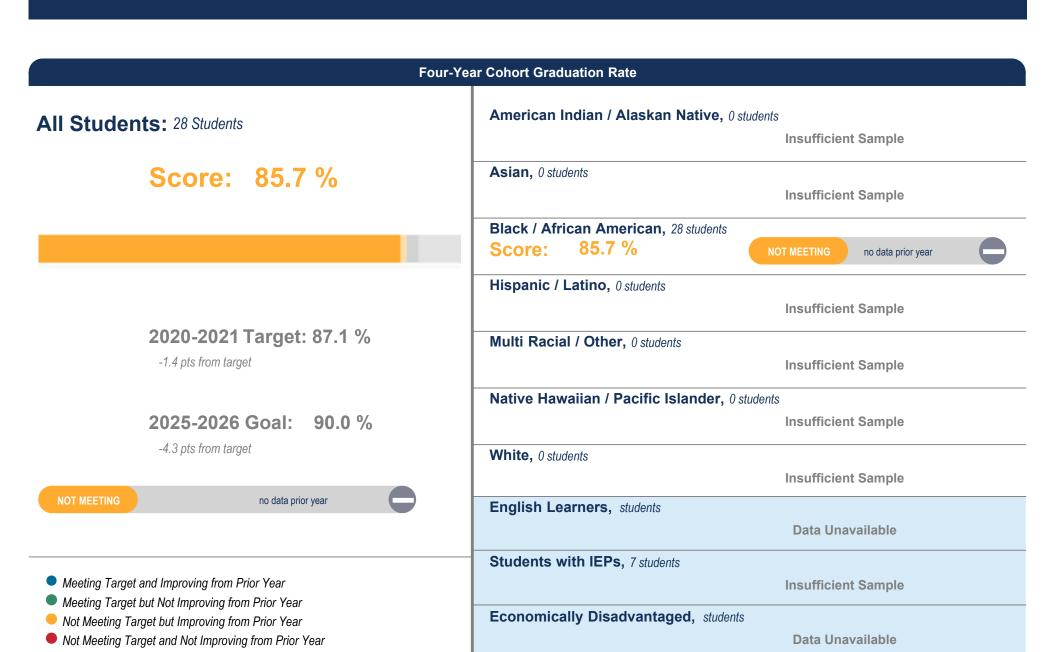
Key Metric	Performance Tier		
Proficiency - Keystone Algebra 1, Biology, and Literature	Data Not Available Due to COVID-19 for SY2020-2021		
Growth - Keystone Algebra 1	Data Not Available Due to COVID-19 for SY2020-2021		
Growth - Keystone Biology	Data Not Available Due to COVID-19 for SY2020-2021		
Growth - Keystone Literature	Data Not Available Due to COVID-19 for SY2020-2021		
Growth - English Learners	Data Not Available Due to COVID-19 for SY2020-2021		
Career and Technical Education - Meeting Industry Standards	Data Not Available Due to COVID-19 for SY2020-2021		
Graduation Rate - Four-Year Cohort	Not Meeting		
Survey - Climate Score	Insufficient Sample for SY2020-2021		
Survey - Instruction Score	Insufficient Sample for SY2020-2021		
Attendance - 95% or more of days	Not Meeting		
Attendance - 90% or more of days	Not Meeting		
Survey - Relationship Score	Insufficient Sample for SY2020-2021		
Suspensions - Zero Out-of-School	Data Unavailable for SY2020-2021		

Due to COVID-19 related school closures and modified testing schedules, there was insufficient state assessment and growth data for SY2020-21 accountability reporting.

College & Career: Every Student Graduates Ready for College and Careers

Graduation and College Readiness

School Code| 3335 School Name| People for People Charter School



College & Career: Every Student Graduates Ready for College and Careers

Graduation and College Readiness

School Code| 3335 School Name| People for People Charter School

AP, IB, or Dual Enrollment Courses Metrics

% of Students Meeting Standard on AP Exam, on IB Exam, or in Dual Enrollment Courses by End of 12th Grade

0.0 %

0 out of 21 students

% of Students Participating but Not Passing AP, IB, Dual Enrollment by the End of 12th Grade

0.0 %

0 out of 21 students

% of Students Not Participating in AP, IB, or Dual Enrollment by the End of 12th Grade

100.0 %

21 out of 21 students

Other Key Metrics

Ninth-Grade On-Track Rate

Ineligible by Grades Served First-Fall Matriculation

58.3 %14 out of 24 students

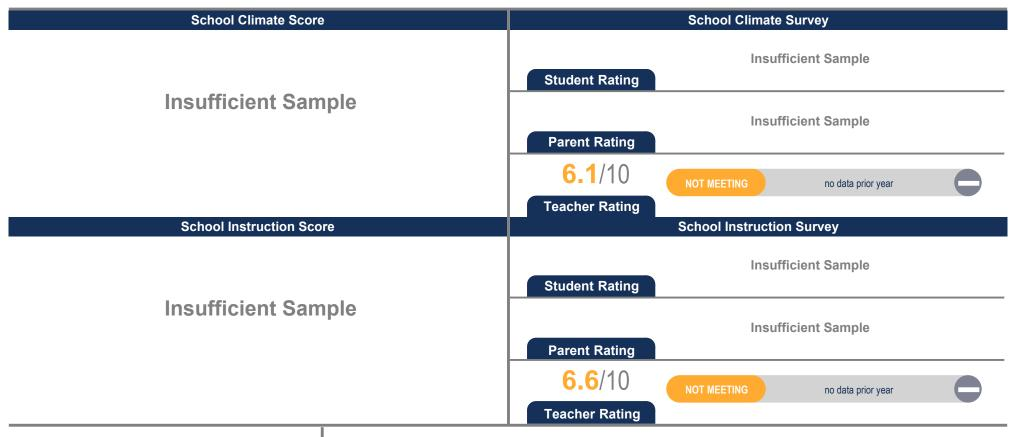
% of Students Completing the FAFSA by End of 12th Grade

Data Unavailable

Guardrail 1 - Welcoming and Supportive Schools

School Code| 3335 School Name| People for People Charter School

Guardrail 1: Every school will be a safe, welcoming and healthy place where our students, staff and community want to be and learn each day. This means that our schools will be: 1) environmentally safe and clean; and 2) spaces with inclusive climates that provide students with access to robust social, emotional, and mental health supports.



- Meeting Target and Improving from Prior Year
- Meeting Target but Not Improving from Prior Year
- Not Meeting Target but Improving from Prior Year
- Not Meeting Target and Not Improving from Prior Year



School Has at Least 2 Behavioral/Mental Health Support FTEs per 500 Students

Guardrail 1 - Welcoming and Supportive Schools

School Code| 3335 School Name| People for People Charter School

Guardrail 1: Every school will be a safe, welcoming and healthy place where our students, staff and community want to be and learn each day. This means that our schools will be: 1) environmentally safe and clean; and 2) spaces with inclusive climates that provide students with access to robust social, emotional, and mental health supports.

% of Students Attending at udents: 44 Students	Least 95% of Instructional Days	% of Students Attending	
Scor	re: 20.5 %	Greater Than 95% of Instructional Days	20.5 %
2020-2021 Target: 51.1 % -30.6 pts from target	2025-2026 Target: 60.0 % -39.5 pts from target	90-95% of Instructional Days	13.6 %
NOT MEETING	no data prior year Least 90% of Instructional Days	85-90% of Instructional Days	13.6 %
udents: 44 Students	re: 34.1 %		
3001	e. 54.1 /0	80-85% of Instructional Days	11.4 %
2020-2021 Target: 79.4 % -45.3 pts from target	2025-2026 Target: 94.0 % -59.9 pts from target	Less than 80% of Instructional Days	40.9 %
NOT MEETING	no data prior year		

- Meeting Target and Improving from Prior Year
- Meeting Target but Not Improving from Prior Year
- Not Meeting Target but Improving from Prior Year
- Not Meeting Target and Not Improving from Prior Year

Guardrail 2 - Enriching and Well-rounded School Experiences

Guardrail 3 - Partnering with Parents / Family Members

School Code | 3335 School Name | People for People Charter School

Guardrail 2: Every student will have a well-rounded education with co-curricular opportunities, including arts and athletics, integrated into the school experience.

Guardrail 3: Every parent and guardian will be welcomed and encouraged to be partners in their child's school community.

% of Students Participating in Co-Curricular/Athletics Activities	School Relationship Score
% of Students Participating in Co- Curricular/Athletics Activities Data Unavailable	Insufficient Sample
	Additional Metrics
	Data Unavailable School Has a SAC/Parent Advisory Group
 Meeting Target and Improving from Prior Year Meeting Target but Not Improving from Prior Year Not Meeting Target but Improving from Prior Year Not Meeting Target and Not Improving from Prior Year 	Data Unavailable School Has a SAC/Parent Advisory Group That Meets Regularly Data Unavailable Number of SAC/Parent Advisory Group Meetings

Guardrail 4 - Addressing Racist Practices School Code| 3335 School Name| People for People Charter School

Guardrail 4: Our students' potential will not be limited by practices that perpetuate systemic racism and hinder student achievement.

	Suspension Disproportionality			% of Students Receiving Zero Out-of-School Suspensions		
	% of Enr (Total Enr		% of Suspensions Given to Each Subgroup	All Students:		
All Students		(44)				
American Indian / Alaskan Native	0.0 %	(0)	Data Unavailable	Data Unavailable		
Asian	0.0 %	(0)	Data Unavailable			
Black / African American	93.2 %	(41)	Data Unavailable			
Hispanic / Latino	4.6 %	(2)	Data Unavailable			
Multi Racial / Other	2.3 %	(1)	Data Unavailable	Disproportionality in	AP, IB, and Dual Enrollme	ent Course Participation
Native Hawaiian / Pacific Islander	0.0 %	(0)	Data Unavailable	Dispreportionality in		
White	0.0 %	(0)	Data Unavailable	All Students Data Unavailable	Black / African American Data Unavailable	Hispanic / Latino Data Unavailable
English Learners	0.0 %	(0)	Data Unavailable			
Students with IEPs	20.5 %	(9)	Data Unavailable	 Meeting Target and Improving from Prior Year Meeting Target but Not Improving from Prior Year Not Meeting Target but Improving from Prior Year Not Meeting Target and Not Improving from Prior Year 		
Economically Disadvantaged	86.4 %	(38)	Data Unavailable			