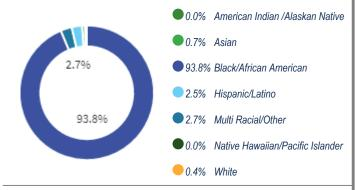


# OVERBROOK HIGH SCHOOL

## 2020-21 SCHOOL PROGRESS REPORT ON EDUCATION AND EQUITY

School Code | 4020 Sector | District Network | Network 13
Principal Name | Mrs Kahlila Lee
Address | 5898 Lancaster Ave
Phone | 215-400-7300 Website | philasd.org/overbrookhs
Report Type | High School Grades in Report | 9-12
Admissions Category | Neighborhood
Turnaround Model | N/A
Receives Non-HS Report | No
Oct 1 Enrollment | 448

#### **Student Enrollment and Demographics**



504

Total Number of students Served for 10+ Days Over the Year

35.5%

% Students with IEPs

2.0%

% English Learners

80.6%

% Economically Disadvantaged

### **SPREE Key Metrics - HS Report**

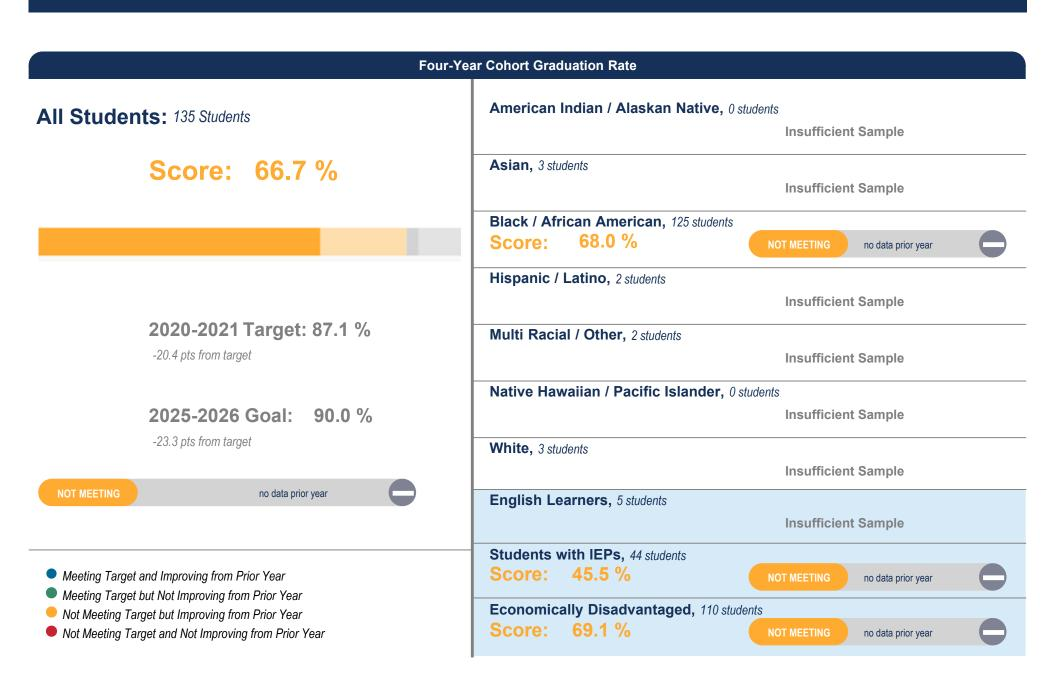
Key Metric	Performance Tier		
Proficiency - Keystone Algebra 1, Biology, and Literature	Data Not Available Due to COVID-19 for SY2020-2021		
Growth - Keystone Algebra 1	Data Not Available Due to COVID-19 for SY2020-2021		
Growth - Keystone Biology	Data Not Available Due to COVID-19 for SY2020-2021		
Growth - Keystone Literature	Data Not Available Due to COVID-19 for SY2020-2021		
Growth - English Learners	Data Not Available Due to COVID-19 for SY2020-2021		
Career and Technical Education - Meeting Industry Standards	Data Not Available Due to COVID-19 for SY2020-2021		
Graduation Rate - Four-Year Cohort	Not Meeting		
Survey - Climate Score	Not Meeting		
Survey - Instruction Score	Not Meeting		
Attendance - 95% or more of days	Not Meeting		
Attendance - 90% or more of days	Not Meeting		
Survey - Relationship Score	Insufficient Sample for SY2020-2021		
Suspensions - Zero Out-of-School	Data Unavailable for SY2020-2021		

Due to COVID-19 related school closures and modified testing schedules, there was insufficient state assessment and growth data for SY2020-21 accountability reporting.

### College & Career: Every Student Graduates Ready for College and Careers

#### **Graduation and College Readiness**

School Code | 4020 School Name | Overbrook High School



### College & Career: Every Student Graduates Ready for College and Careers

#### **Graduation and College Readiness**

School Code | 4020 School Name | Overbrook High School

#### AP, IB, or Dual Enrollment Courses Metrics

% of Students Meeting Standard on AP Exam, on IB Exam, or in Dual Enrollment Courses by End of 12th Grade

1 out of 98 students

% of Students Participating but Not Passing AP, IB, Dual Enrollment by the End of 12th Grade

1 out of 98 students

% of Students Not Participating in AP, IB, or Dual Enrollment by the End of 12th Grade

98.0 %

96 out of 98 students

#### **Other Key Metrics**

Ninth-Grade On-Track Rate

82.9 %

63 out of 76 students

First-Fall Matriculation

23.5 %

24 out of 102 students

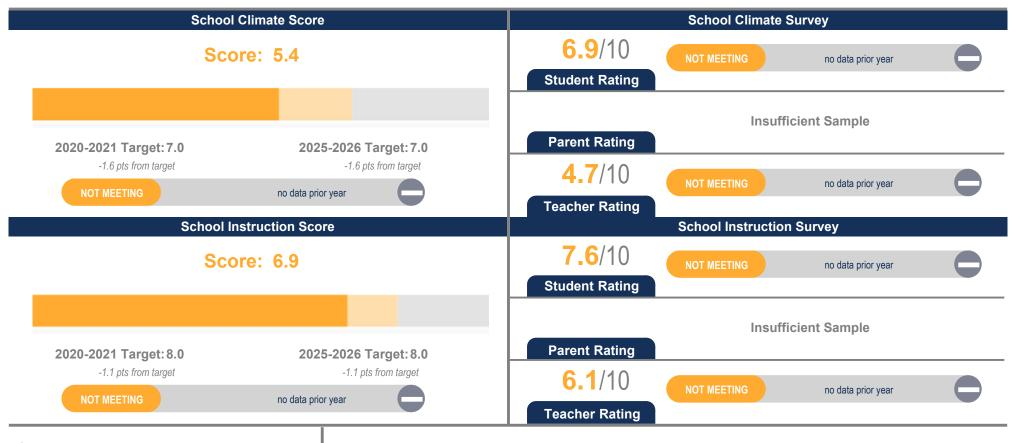
% of Students Completing the FAFSA by End of 12th Grade

**Data Unavailable** 

**Guardrail 1 - Welcoming and Supportive Schools** 

School Code| 4020 School Name| Overbrook High School

**Guardrail 1:** Every school will be a safe, welcoming and healthy place where our students, staff and community want to be and learn each day. This means that our schools will be: 1) environmentally safe and clean; and 2) spaces with inclusive climates that provide students with access to robust social, emotional, and mental health supports.



- Meeting Target and Improving from Prior Year
- Meeting Target but Not Improving from Prior Year
- Not Meeting Target but Improving from Prior Year
- Not Meeting Target and Not Improving from Prior Year



Yes

School Has at Least 2 Behavioral/Mental Health Support FTEs per 500 Students

**Guardrail 1 - Welcoming and Supportive Schools** 

School Code| 4020 School Name| Overbrook High School

**Guardrail 1:** Every school will be a safe, welcoming and healthy place where our students, staff and community want to be and learn each day. This means that our schools will be: 1) environmentally safe and clean; and 2) spaces with inclusive climates that provide students with access to robust social, emotional, and mental health supports.

% of Students Attending at Least 95% of	Instructional Days	% of Students Att	ending
All Students: 504 Students  Score: 24.0 %	<b>%</b>	Greater Than 95% of Instructional Days	24.0 %
2020-2021 Target: 51.1 % 2029 -27.1 pts from target	5-2026 Target: 60.0 % -36.0 pts from target	90-95% of Instructional Days	11.7 %
% of Students Attending at Least 90% of		85-90% of Instructional Days	11.9 %
All Students: 504 Students  Score: 35.7 %	<b>%</b>	80-85% of Instructional Days	6.8 %
2020-2021 Target: 79.4 % 2025 -43.7 pts from target	<b>5-2026 Target: 94.0 %</b> -58.3 pts from target	Less than 80% of Instructional Days	45.6 %
NOT MEETING no data prio	or year		

- Meeting Target and Improving from Prior Year
- Meeting Target but Not Improving from Prior Year
- Not Meeting Target but Improving from Prior Year
- Not Meeting Target and Not Improving from Prior Year

Guardrail 2 - Enriching and Well-rounded School Experiences

**Guardrail 3 - Partnering with Parents / Family Members** 

School Code | 4020 School Name | Overbrook High School

**Guardrail 2:** Every student will have a well-rounded education with co-curricular opportunities, including arts and athletics, integrated into the school experience.

**Guardrail 3:** Every parent and guardian will be welcomed and encouraged to be partners in their child's school community.

0/ of Churchanta Danticinating in Co. Cumiculan/Athletica Activities	Cabaal Balatianahin Casus
% of Students % of Students Participating in Co- Curricular/Athletics Activities  Data Unavailable	School Relationship Score  Insufficient Sample
	Yes School Has a SAC/Parent Advisory Group
<ul> <li>Meeting Target and Improving from Prior Year</li> <li>Meeting Target but Not Improving from Prior Year</li> <li>Not Meeting Target but Improving from Prior Year</li> <li>Not Meeting Target and Not Improving from Prior Year</li> </ul>	No School Has a SAC/Parent Advisory Group That Meets Regularly  1 Number of SAC/Parent Advisory Group Meetings

Guardrail 4 - Addressing Racist Practices School Code 4020 School Name Overbrook High School

Guardrail 4: Our students' potential will not be limited by practices that perpetuate systemic racism and hinder student achievement.

	Suspensi	on Disproportic	onality	% of Students Receiving Zero Out-of-School Suspensions			
	% of Enr (Total En		% of Suspensions Given to Each Subgroup	All Students:			
All Students		(504)					
American Indian / Alaskan Native	0.0 %	(0)	Data Unavailable				
Asian	0.7 %	(3)	Data Unavailable		Data Unavailable		
Black / African American	93.8 %	(420)	Data Unavailable				
Hispanic / Latino	2.5 %	(11)	Data Unavailable				
Multi Racial / Other	2.7 %	(12)	Data Unavailable	Disproportionality i	n AP, IB, and Dual Enrollmer	nt Course Participation	
Native Hawaiian / Pacific Islander	0.0 %	(0)	Data Unavailable	Disproportionality			
White	0.4 %	(2)	Data Unavailable	All Students	Black / African American	Hispanic / Latino	
English Learners	2.0 %	(9)	Data Unavailable	22.5 %	23.1 %	0.0 %	
Students with IEPs	35.5 %	(159)	Data Unavailable	<ul> <li>Meeting Target and Improving from Prior Year</li> <li>Meeting Target but Not Improving from Prior Year</li> <li>Not Meeting Target but Improving from Prior Year</li> <li>Not Meeting Target and Not Improving from Prior Year</li> </ul>			
Economically Disadvantaged	80.6 %	(361)	Data Unavailable				