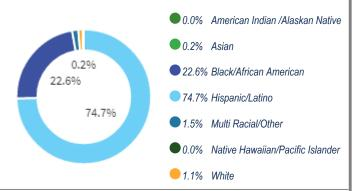


POTTER-THOMAS SCHOOL

2020-21 SCHOOL PROGRESS REPORT ON EDUCATION AND EQUITY

School Code | 5390 Sector | District Network | Acceleration Principal Name | Nichole Polk Address | 3001 N 6th St Phone | 215-400-7120 Website | philasd.org/potterthomas Report Type | K-8 School Grades in Report | K-8 Admissions Category | Neighborhood Turnaround Model | Acceleration Receives HS Report | No Oct 1 Enrollment | 478

Student Enrollment and Demographics



501

Total Number of students Served for 10+ Days Over the Year

17.4%

% Students with IEPs

20.3%

% English Learners

92.1%

% Economically Disadvantaged

SPREE Key Metrics - K-8 Report

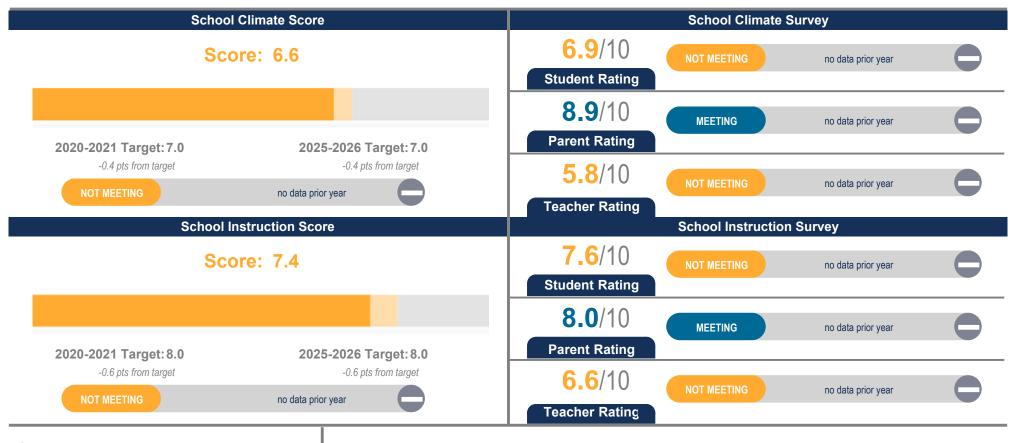
Key Metric	Performance Tier		
Proficiency - PSSA English Language Arts	Data Not Available Due to COVID-19 for SY2020-21		
Growth - PSSA English Language Arts	Data Not Available Due to COVID-19 for SY2020-21		
Growth - English Learners	Data Not Available Due to COVID-19 for SY2020-21		
Proficiency - PSSA English Language Arts (Grade 3 only)	Data Not Available Due to COVID-19 for SY2020-21		
Proficiency - PSSA Math	Data Not Available Due to COVID-19 for SY2020-21		
Growth - PSSA Math	Data Not Available Due to COVID-19 for SY2020-21		
Survey - Climate Score	Not Meeting		
Survey - Instruction Score	Not Meeting		
Attendance - 95% or more of days	Not Meeting		
Attendance - 90% or more of days	Not Meeting		
Survey - Relationship Score	Meeting		
Suspensions - Zero Out-of-School	Data Unavailable for SY2020-21		

Due to COVID-19 related school closures and modified testing schedules, there was insufficient state assessment and growth data for SY2020-21 accountability reporting.

Guardrail 1 - Welcoming and Supportive Schools

School Code| 5390 School Name| Potter-Thomas School

Guardrail 1: Every school will be a safe, welcoming and healthy place where our students, staff and community want to be and learn each day. This means that our schools will be: 1) environmentally safe and clean; and 2) spaces with inclusive climates that provide students with access to robust social, emotional, and mental health supports.



- Meeting Target and Improving from Prior Year
- Meeting Target but Not Improving from Prior Year
- Not Meeting Target but Improving from Prior Year
- Not Meeting Target and Not Improving from Prior Year



Yes

School Has at Least 2 Behavioral/Mental Health Support FTEs per 500 Students

Guardrail 1 - Welcoming and Supportive Schools

School Code| 5390 School Name| Potter-Thomas School

Guardrail 1: Every school will be a safe, welcoming and healthy place where our students, staff and community want to be and learn each day. This means that our schools will be: 1) environmentally safe and clean; and 2) spaces with inclusive climates that provide students with access to robust social, emotional, and mental health supports.

% of Students Attending at L	east 95% of Instructional Days	% of Students At	tending
All Students: 501 Students Score	e: 29.5 %	Greater Than 95% of Instructional Days	29.5 %
2020-2021 Target: 51.1 % -21.6 pts from target	2025-2026 Target: 60.0 % -30.5 pts from target	90-95% of Instructional Days	19.4 %
NOT MEETING % of Students Attending at L	no data prior year Least 90% of Instructional Days	85-90% of Instructional Days	12.0 %
All Students: 501 Students Score	e: 48.9 %	80-85% of Instructional Days	9.2 %
2020-2021 Target: 79.4 % -30.5 pts from target	2025-2026 Target: 94.0 % -45.1 pts from target	Less than 80% of Instructional Days	29.9 %
NOT MEETING	no data prior year		

- Meeting Target and Improving from Prior Year
- Meeting Target but Not Improving from Prior Year
- Not Meeting Target but Improving from Prior Year
- Not Meeting Target and Not Improving from Prior Year

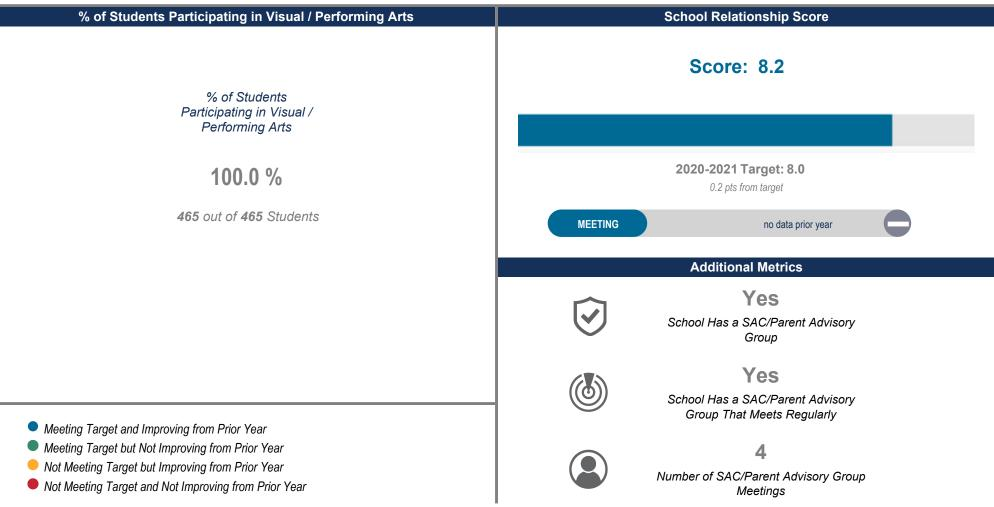
Guardrail 2 - Enriching and Well-rounded School Experiences

Guardrail 3 - Partnering with Parents / Family Members

School Code | 5390 School Name | Potter-Thomas School

Guardrail 2: Every student will have a well-rounded education with co-curricular opportunities, including arts and athletics, integrated into the school experience.

Guardrail 3: Every parent and guardian will be welcomed and encouraged to be partners in their child's school community.



Guardrail 4 - Addressing Racist Practices School Code | 5390 School Name | Potter-Thomas School

Guardrail 4: Our students' potential will not be limited by practices that perpetuate systemic racism and hinder student achievement.

Suspension Disproprotionality			% of Students Receiving Zero Out-of-School Suspensions		
% of Enrollment (Total Enrollment)		% of Suspensions Given to Each Subgroup	All Students:	all Students:	
	(501)				
0.0 %	(0)	Data Unavailable			
0.2 %	(1)	Data Unavailable	Data Unavailable		
22.6 %	(108)	Data Unavailable			
74.7 %	(357)	Data Unavailable			
1.5 %	(7)	Data Unavailable			
0.0 %	(0)	Data Unavailable	% of Students Qua	lified to Attend Special Admi	ssion High Scho
1.1 %	(5)	Data Unavailable	All Students	Black / African American	Hispanic / Latino
20.3 %	(97)	Data Unavailable	6.0 %	Insufficient Sample	2.5 %
17.4 %	(83)	Data Unavailable	 Meeting Target and Improving from Prior Year Meeting Target but Not Improving from Prior Year Not Meeting Target but Improving from Prior Year Not Meeting Target and Not Improving from Prior Year 		
92.1 %	(440)	Data Unavailable			
	% of Enrollme Enrollme 0.0 % 0.2 % 22.6 % 1.5 % 0.0 % 1.1 % 20.3 % 17.4 %	% of Enrollment (Total Enrollment) (501) 0.0 % (0) 0.2 % (1) 22.6 % (108) 74.7 % (357) 1.5 % (7) 0.0 % (0) 1.1 % (5) 20.3 % (97) 17.4 % (83)	% of Enrollment (Total Enrollment) % of Suspensions Given to Each Subgroup 0.0 % (0) Data Unavailable 0.2 % (1) Data Unavailable 22.6 % (108) Data Unavailable 74.7 % (357) Data Unavailable 1.5 % (7) Data Unavailable 0.0 % (0) Data Unavailable 1.1 % (5) Data Unavailable 20.3 % (97) Data Unavailable 17.4 % (83) Data Unavailable	% of Enrollment (Total Enrollment) % of Suspensions Given to Each Subgroup (501) (501) 0.0 % (0) Data Unavailable 22.6 % (108) Data Unavailable 74.7 % (357) Data Unavailable 1.5 % (7) Data Unavailable 1.1 % (5) Data Unavailable All Students Qual All Students 6.0 % 17.4 % (83) Data Unavailable Meeting Town Meeting T	% of Suspensions Given to Each Subgroup (501) 0.0 % (0) Data Unavailable 0.2 % (1) Data Unavailable 22.6 % (108) Data Unavailable 74.7 % (357) Data Unavailable 1.5 % (7) Data Unavailable 0.0 % (0) Data Unavailable 1.1 % (5) Data Unavailable 20.3 % (97) Data Unavailable 17.4 % (83) Data Unavailable Meeting Target but Not Improving from Prior Year Meeting Target but Improving from Prior Year