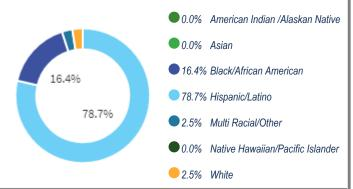


WILLIAM CRAMP SCHOOL

2020-21 SCHOOL PROGRESS REPORT ON EDUCATION AND EQUITY

School Code | 5470 Sector | District Network | Network 11
Principal Name | Ms Deanda Logan
Address | 3449 N Mascher St
Phone | 215-400-3860 Website | philasd.org/cramp
Report Type | Elementary School Grades in Report | K-5
Admissions Category | Neighborhood
Turnaround Model | N/A
Receives HS Report | No
Oct 1 Enrollment | 446

Student Enrollment and Demographics



461

Total Number of students Served for 10+ Days Over the Year

17.3%

% Students with IEPs

22.9%

% English Learners

90.8%

% Economically Disadvantaged

SPREE Key Metrics - K-8 Report

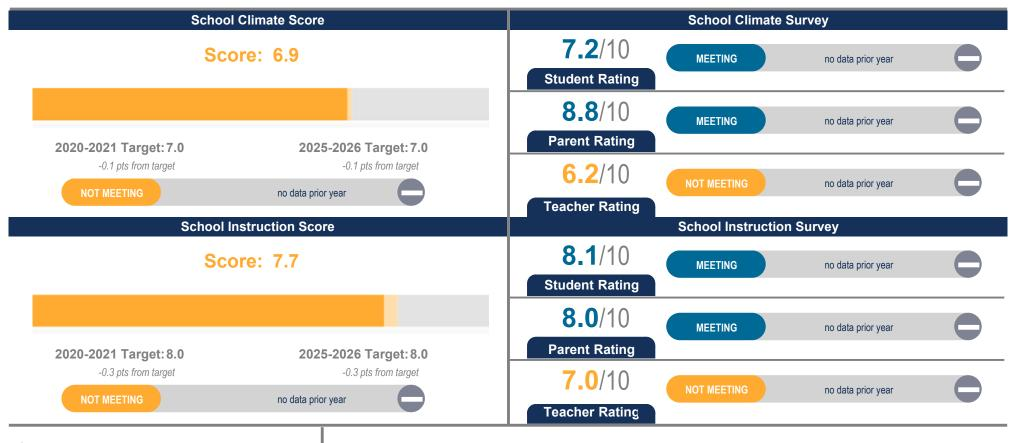
| Key Metric | Performance Tier |
|---|--|
| Proficiency - PSSA English Language Arts | Data Not Available Due to COVID-19 for SY2020-21 |
| Growth - PSSA English Language Arts | Data Not Available Due to COVID-19 for SY2020-21 |
| Growth - English Learners | Data Not Available Due to COVID-19 for SY2020-21 |
| Proficiency - PSSA English Language Arts (Grade 3 only) | Data Not Available Due to COVID-19 for SY2020-21 |
| Proficiency - PSSA Math | Data Not Available Due to COVID-19 for SY2020-21 |
| Growth - PSSA Math | Data Not Available Due to COVID-19 for SY2020-21 |
| Survey - Climate Score | Not Meeting |
| Survey - Instruction Score | Not Meeting |
| Attendance - 95% or more of days | Not Meeting |
| Attendance - 90% or more of days | Not Meeting |
| Survey - Relationship Score | Meeting |
| Suspensions - Zero Out-of-School | Data Unavailable for SY2020-21 |

Due to COVID-19 related school closures and modified testing schedules, there was insufficient state assessment and growth data for SY2020-21 accountability reporting.

Guardrail 1 - Welcoming and Supportive Schools

School Code| 5470 School Name| William Cramp School

Guardrail 1: Every school will be a safe, welcoming and healthy place where our students, staff and community want to be and learn each day. This means that our schools will be: 1) environmentally safe and clean; and 2) spaces with inclusive climates that provide students with access to robust social, emotional, and mental health supports.



- Meeting Target and Improving from Prior Year
- Meeting Target but Not Improving from Prior Year
- Not Meeting Target but Improving from Prior Year
- Not Meeting Target and Not Improving from Prior Year



Yes

School Has at Least 2 Behavioral/Mental Health Support FTEs per 500 Students

Guardrail 1 - Welcoming and Supportive Schools

School Code| 5470 School Name| William Cramp School

Guardrail 1: Every school will be a safe, welcoming and healthy place where our students, staff and community want to be and learn each day. This means that our schools will be: 1) environmentally safe and clean; and 2) spaces with inclusive climates that provide students with access to robust social, emotional, and mental health supports.

| % of Students Attending at udents: 461 Students | Least 95% of Instructional Days | % of Students At | tending |
|---|---|---|---------|
| | re: 29.3 % | Greater Than 95% of Instructional Days | 29.3 % |
| 2020-2021 Target: 51.1 % -21.8 pts from target | 2025-2026 Target: 60.0 % -30.7 pts from target | 90-95% of Instructional Days | 16.9 % |
| NOT MEETING | no data prior year Least 90% of Instructional Days | 85-90% of Instructional Days | 13.5 % |
| udents: 461 Students | | | |
| Scor | e: 46.2 % | 80-85% of Instructional Days | 8.0 % |
| 2020-2021 Target: 79.4 % -33.2 pts from target | 2025-2026 Target: 94.0 % -47.8 pts from target | Less than 80% of Instructional Days | 32.3 % |
| NOT MEETING | no data prior year | | |

- Meeting Target and Improving from Prior Year
- Meeting Target but Not Improving from Prior Year
- Not Meeting Target but Improving from Prior Year
- Not Meeting Target and Not Improving from Prior Year

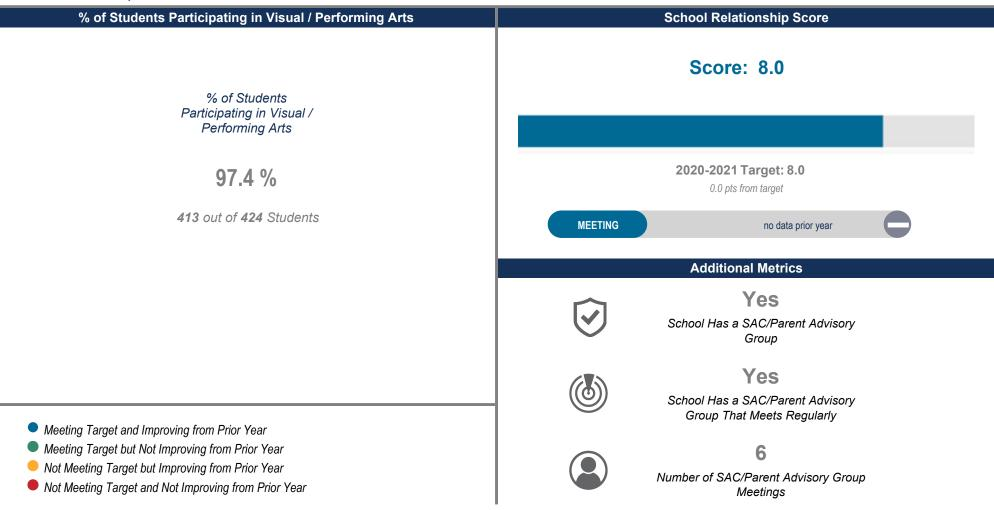
Guardrail 2 - Enriching and Well-rounded School Experiences

Guardrail 3 - Partnering with Parents / Family Members

School Code| 5470 School Name| William Cramp School

Guardrail 2: Every student will have a well-rounded education with co-curricular opportunities, including arts and athletics, integrated into the school experience.

Guardrail 3: Every parent and guardian will be welcomed and encouraged to be partners in their child's school community.



Guardrail 4 - Addressing Racist Practices School Code| 5470 School Name| William Cramp School

Guardrail 4: Our students' potential will not be limited by practices that perpetuate systemic racism and hinder student achievement.

| Suspension Disproprotionality | | | % of Students | % of Students Receiving Zero Out-of-School Suspensions | | |
|-------------------------------|--|---|--|--|--|--|
| | | % of Suspensions Given to Each Subgroup | All Students: | | | |
| | (461) | | Data Unavailable | | | |
| 0.0 % | (0) | Data Unavailable | | | | |
| 0.0 % | (0) | Data Unavailable | | | | |
| 16.4 % | (73) | Data Unavailable | | | | |
| 78.7 % | (351) | Data Unavailable | | | | |
| 2.5 % | (11) | Data Unavailable | | | | |
| 0.0 % | (0) | Data Unavailable | % of Students Qual | ified to Attend Special Adn | nission High Scho | |
| 2.5 % | (11) | Data Unavailable | All Students | Black / African American | Hispanic / Latino | |
| 22.9 % | (102) | Data Unavailable | Ineligible by Report Type | Ineligible by Report Type | Ineligible by Report Type | |
| 17.3 % | (77) | Data Unavailable | Meeting Target and Improving from Prior Year Meeting Target but Not Improving from Prior Year Not Meeting Target but Improving from Prior Year Not Meeting Target and Not Improving from Prior Year | | | |
| 90.8 % | (405) | Data Unavailable | | | | |
| | % of Enrollme Enrollme 0.0 % 0.0 % 16.4 % 78.7 % 2.5 % 0.0 % 2.5 % 22.9 % 17.3 % | % of Enrollment (Total Enrollment) (461) 0.0 % (0) 16.4 % (73) 78.7 % (351) 2.5 % (11) 0.0 % (0) 2.5 % (11) 22.9 % (102) 17.3 % (77) | % of Enrollment (Total Enrollment) % of Suspensions Given to Each Subgroup (461) 0.0 % (0) Data Unavailable 0.0 % (0) Data Unavailable 16.4 % (73) Data Unavailable 78.7 % (351) Data Unavailable 2.5 % (11) Data Unavailable 2.5 % (11) Data Unavailable 2.5 % (11) Data Unavailable 22.9 % (102) Data Unavailable 17.3 % (77) Data Unavailable | % of Enrollment (Total Enrollment) % of Suspensions Given to Each Subgroup All Students: 0.0 % (0) Data Unavailable 16.4 % (73) Data Unavailable 78.7 % (351) Data Unavailable 2.5 % (11) Data Unavailable 0.0 % (0) Data Unavailable 2.5 % (11) Data Unavailable 2.5 % (11) Data Unavailable All Students Ineligible by Report Type 17.3 % (77) Data Unavailable Meeting Tale Meeting Tale Not Meeting Tale Tale Tale Tale Tale Tale Tale Tale | W of Enrollment (Total Enrollment) W of Suspensions Given to Each Subgroup | |