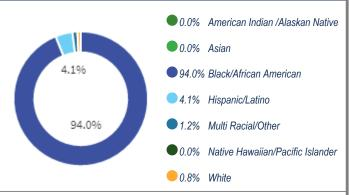


# MARTIN LUTHER KING HIGH SCHOOL

## 2020-21 SCHOOL PROGRESS REPORT ON EDUCATION AND EQUITY

School Code | 6060 Sector | District Network | Network 4
Principal Name | Mrs Keisha Wilkins
Address | 6100 Stenton Ave
Phone | 215-400-3500 Website | philasd.org/mlkhs
Report Type | High School Grades in Report | 9-12
Admissions Category | Neighborhood
Turnaround Model | N/A
Receives Non-HS Report | No
Oct 1 Enrollment | 516

### **Student Enrollment and Demographics**



609

Total Number of students Served for 10+ Days Over the Year

40.3%

% Students with IEPs

1.9%

% English Learners

80.4%

% Economically Disadvantaged

### **SPREE Key Metrics - HS Report**

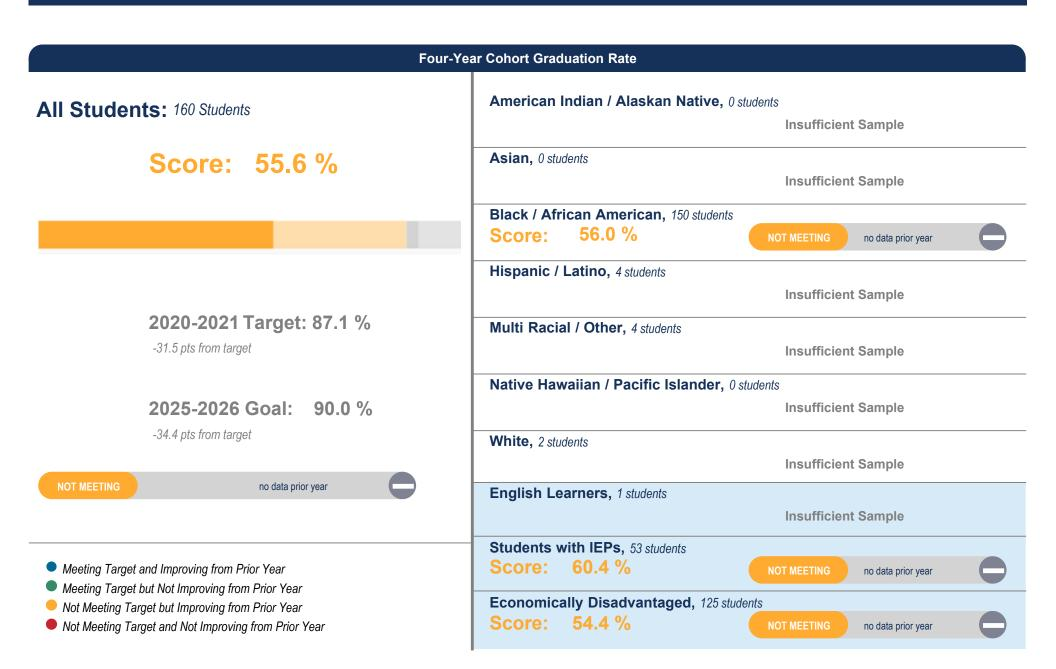
Key Metric	Performance Tier
Proficiency - Keystone Algebra 1, Biology, and Literature	Data Not Available Due to COVID-19 for SY2020-2021
Growth - Keystone Algebra 1	Data Not Available Due to COVID-19 for SY2020-2021
Growth - Keystone Biology	Data Not Available Due to COVID-19 for SY2020-2021
Growth - Keystone Literature	Data Not Available Due to COVID-19 for SY2020-2021
Growth - English Learners	Data Not Available Due to COVID-19 for SY2020-2021
Career and Technical Education - Meeting Industry Standards	Data Not Available Due to COVID-19 for SY2020-2021
Graduation Rate - Four-Year Cohort	Not Meeting
Survey - Climate Score	Insufficient Sample for SY2020-2021
Survey - Instruction Score	Insufficient Sample for SY2020-2021
Attendance - 95% or more of days	Not Meeting
Attendance - 90% or more of days	Not Meeting
Survey - Relationship Score	Insufficient Sample for SY2020-2021
Suspensions - Zero Out-of-School	Data Unavailable for SY2020-2021

Due to COVID-19 related school closures and modified testing schedules, there was insufficient state assessment and growth data for SY2020-21 accountability reporting.

### College & Career: Every Student Graduates Ready for College and Careers

### **Graduation and College Readiness**

School Code | 6060 School Name | Martin Luther King High School



### College & Career: Every Student Graduates Ready for College and Careers

### **Graduation and College Readiness**

School Code| 6060 School Name| Martin Luther King High School

#### AP, IB, or Dual Enrollment Courses Metrics

% of Students Meeting Standard on AP Exam, on IB Exam, or in Dual Enrollment Courses by End of 12th Grade

17.1 %

22 out of 129 students

% of Students Participating but Not Passing AP, IB, Dual Enrollment by the End of 12th Grade

1.6 %

2 out of 129 students

% of Students Not Participating in AP, IB, or Dual Enrollment by the End of 12th Grade

81.4 %

105 out of 129 students

#### **Other Key Metrics**

Ninth-Grade On-Track Rate

56.4 %

62 out of 110 students

First-Fall Matriculation

19.2 %

20 out of 104 students

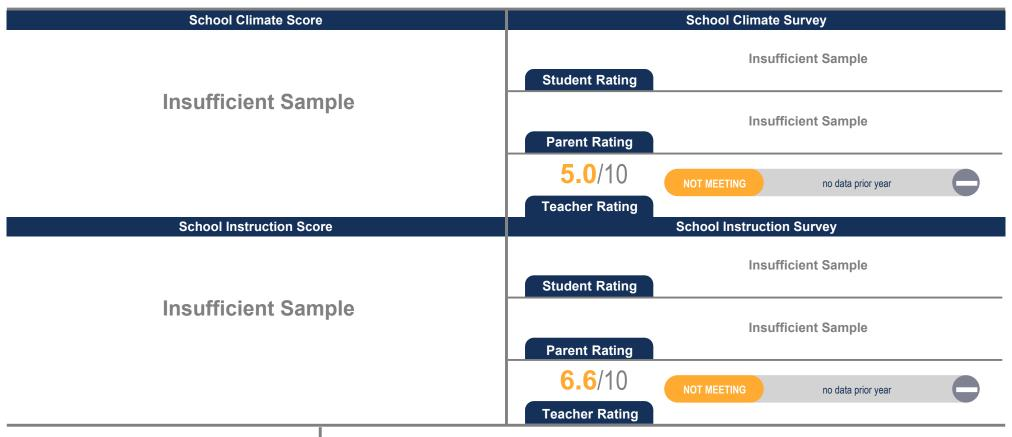
% of Students Completing the FAFSA by End of 12th Grade

**Data Unavailable** 

**Guardrail 1 - Welcoming and Supportive Schools** 

School Code| 6060 School Name| Martin Luther King High School

**Guardrail 1:** Every school will be a safe, welcoming and healthy place where our students, staff and community want to be and learn each day. This means that our schools will be: 1) environmentally safe and clean; and 2) spaces with inclusive climates that provide students with access to robust social, emotional, and mental health supports.



- Meeting Target and Improving from Prior Year
- Meeting Target but Not Improving from Prior Year
- Not Meeting Target but Improving from Prior Year
- Not Meeting Target and Not Improving from Prior Year



Yes

School Has at Least 2 Behavioral/Mental Health Support FTEs per 500 Students

**Guardrail 1 - Welcoming and Supportive Schools** 

School Code| 6060 School Name| Martin Luther King High School

**Guardrail 1:** Every school will be a safe, welcoming and healthy place where our students, staff and community want to be and learn each day. This means that our schools will be: 1) environmentally safe and clean; and 2) spaces with inclusive climates that provide students with access to robust social, emotional, and mental health supports.

	east 95% of Instructional Days	% of Students Att	ending
All Students: 609 Students  Score	e: 33.0 %	Greater Than 95% of Instructional Days	33.0 %
2020-2021 Target: 51.1 %  -18.1 pts from target	2025-2026 Target: 60.0 % -27.0 pts from target	90-95% of Instructional Days	11.0 %
	no data prior year east 90% of Instructional Days	85-90% of Instructional Days	7.4 %
All Students: 609 Students Score	e: 44.0 %	80-85% of Instructional Days	4.9 %
2020-2021 Target: 79.4 % -35.4 pts from target	2025-2026 Target: 94.0 % -50.0 pts from target	Less than 80% of Instructional Days	43.7 %
NOT MEETING	no data prior year		

- Meeting Target and Improving from Prior Year
- Meeting Target but Not Improving from Prior Year
- Not Meeting Target but Improving from Prior Year
- Not Meeting Target and Not Improving from Prior Year

Guardrail 2 - Enriching and Well-rounded School Experiences

**Guardrail 3 - Partnering with Parents / Family Members** 

School Code| 6060 School Name| Martin Luther King High School

**Guardrail 2:** Every student will have a well-rounded education with co-curricular opportunities, including arts and athletics, integrated into the school experience.

**Guardrail 3:** Every parent and guardian will be welcomed and encouraged to be partners in their child's school community.

% of Students Participating in Co-Curricular/Athletics Activities	School Relationship Score		
% of Students Participating in Co- Curricular/Athletics Activities  Data Unavailable	Insufficient Sample		
	Additional Metrics Yes		
	School Has a SAC/Parent Advisory Group		
<ul> <li>Meeting Target and Improving from Prior Year</li> <li>Meeting Target but Not Improving from Prior Year</li> <li>Not Meeting Target but Improving from Prior Year</li> </ul>	Yes School Has a SAC/Parent Advisory Group That Meets Regularly		
Not Meeting Target and Not Improving from Prior Year  Not Meeting Target and Not Improving from Prior Year	Number of SAC/Parent Advisory Group  Meetings		

Guardrail 4 - Addressing Racist Practices School Code| 6060 School Name| Martin Luther King High School

Guardrail 4: Our students' potential will not be limited by practices that perpetuate systemic racism and hinder student achievement.

	Suspension Disproportionality			% of Students Receiving Zero Out-of-School Suspensions		
	% of Enr (Total En		% of Suspensions Given to Each Subgroup	All Students:		
All Students		(609)				
American Indian / Alaskan Native	0.0 %	(0)	Data Unavailable	Data Unavailable		
Asian	0.0 %	(0)	Data Unavailable			
Black / African American	94.0 %	(485)	Data Unavailable			
Hispanic / Latino	4.1 %	(21)	Data Unavailable			
Multi Racial / Other	1.2 %	(6)	Data Unavailable	Disproportionality in	n AP, IB, and Dual Enrollmer	nt Course Participation
Native Hawaiian / Pacific Islander	0.0 %	(0)	Data Unavailable	Dioproportionality in		
White	0.8 %	(4)	Data Unavailable	All Students	Black / African American	Hispanic / Latino
English Learners	1.9 %	(10)	Data Unavailable	20.9 %	20.3 %	33.3 %
Students with IEPs	40.3 %	(208)	Data Unavailable	<ul> <li>Meeting Target and Improving from Prior Year</li> <li>Meeting Target but Not Improving from Prior Year</li> <li>Not Meeting Target but Improving from Prior Year</li> <li>Not Meeting Target and Not Improving from Prior Year</li> </ul>		
Economically Disadvantaged	80.4 %	(415)	Data Unavailable			