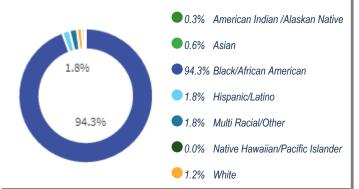


# SAMUEL PENNYPACKER SCHOOL

### 2020-21 SCHOOL PROGRESS REPORT ON EDUCATION AND EQUITY

School Code | 6350 Sector | District Network | Network 6
Principal Name | Mrs Tamika Gilliam
Address | 1858 E Washington Ln
Phone | 215-400-3510 Website | philasd.org/pennypacker
Report Type | K-8 School Grades in Report | K-8
Admissions Category | Neighborhood
Turnaround Model | N/A
Receives HS Report | No
Oct 1 Enrollment | 333

#### **Student Enrollment and Demographics**



354

Total Number of students Served for 10+ Days Over the Year

20.1%

% Students with IEPs

0.0%

% English Learners

76.6%

% Economically Disadvantaged

#### **SPREE Key Metrics - K-8 Report**

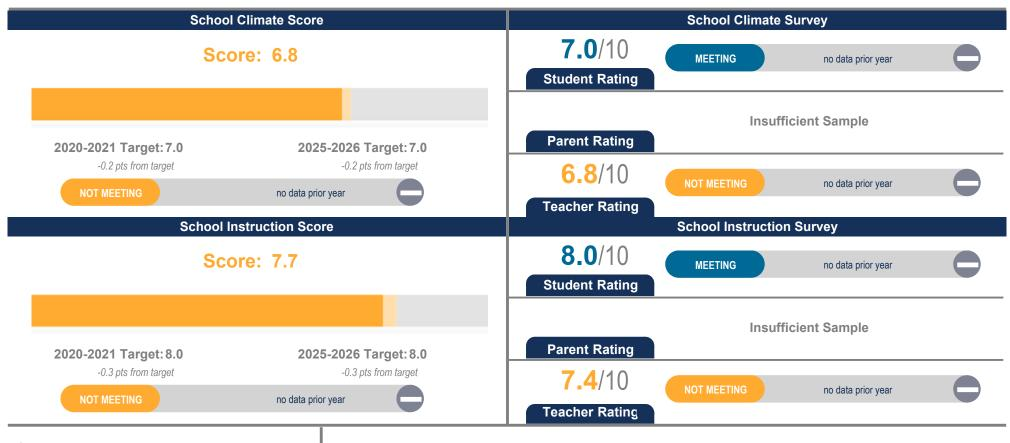
Key Metric	Performance Tier		
Proficiency - PSSA English Language Arts	Data Not Available Due to COVID-19 for SY2020-21		
Growth - PSSA English Language Arts	Data Not Available Due to COVID-19 for SY2020-21		
Growth - English Learners	Data Not Available Due to COVID-19 for SY2020-21		
Proficiency - PSSA English Language Arts (Grade 3 only)	Data Not Available Due to COVID-19 for SY2020-21		
Proficiency - PSSA Math	Data Not Available Due to COVID-19 for SY2020-21		
Growth - PSSA Math	Data Not Available Due to COVID-19 for SY2020-21		
Survey - Climate Score	Not Meeting		
Survey - Instruction Score	Not Meeting		
Attendance - 95% or more of days	Not Meeting		
Attendance - 90% or more of days	Not Meeting		
Survey - Relationship Score	Insufficient Sample for SY2020-21		
Suspensions - Zero Out-of-School	Data Unavailable for SY2020-21		

Due to COVID-19 related school closures and modified testing schedules, there was insufficient state assessment and growth data for SY2020-21 accountability reporting.

**Guardrail 1 - Welcoming and Supportive Schools** 

School Code| 6350 School Name| Samuel Pennypacker School

**Guardrail 1:** Every school will be a safe, welcoming and healthy place where our students, staff and community want to be and learn each day. This means that our schools will be: 1) environmentally safe and clean; and 2) spaces with inclusive climates that provide students with access to robust social, emotional, and mental health supports.



- Meeting Target and Improving from Prior Year
- Meeting Target but Not Improving from Prior Year
- Not Meeting Target but Improving from Prior Year
- Not Meeting Target and Not Improving from Prior Year



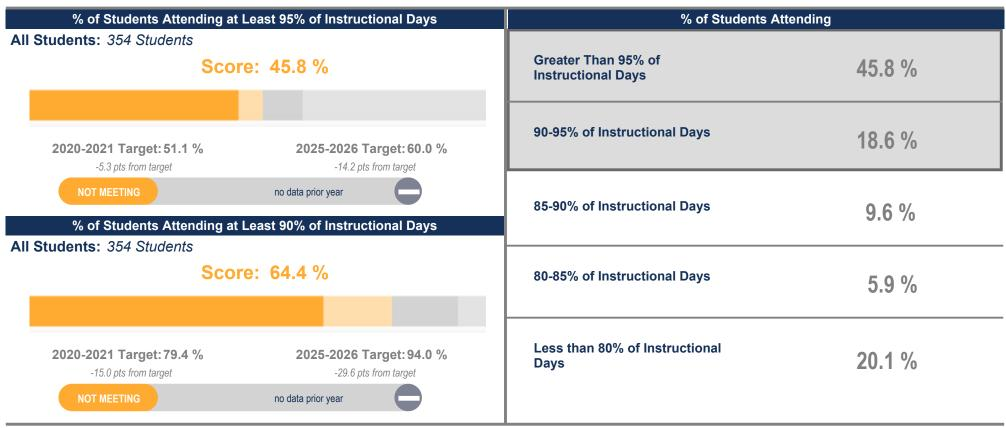
Yes

School Has at Least 2 Behavioral/Mental Health Support FTEs per 500 Students

**Guardrail 1 - Welcoming and Supportive Schools** 

School Code| 6350 School Name| Samuel Pennypacker School

**Guardrail 1:** Every school will be a safe, welcoming and healthy place where our students, staff and community want to be and learn each day. This means that our schools will be: 1) environmentally safe and clean; and 2) spaces with inclusive climates that provide students with access to robust social, emotional, and mental health supports.



- Meeting Target and Improving from Prior Year
- Meeting Target but Not Improving from Prior Year
- Not Meeting Target but Improving from Prior Year
- Not Meeting Target and Not Improving from Prior Year

Guardrail 2 - Enriching and Well-rounded School Experiences

**Guardrail 3 - Partnering with Parents / Family Members** 

School Code | 6350 School Name | Samuel Pennypacker School

**Guardrail 2:** Every student will have a well-rounded education with co-curricular opportunities, including arts and athletics, integrated into the school experience.

**Guardrail 3:** Every parent and guardian will be welcomed and encouraged to be partners in their child's school community.

% of Students Participating in Visual / Performing Arts	School Relationship Score
% of Students Participating in Visual / Performing Arts	Insufficient Sample
97.2 %	
313 out of 322 Students	
	Additional Metrics
	Yes School Has a SAC/Parent Advisory Group
Marking Transferred Income in a form Drive Verse	Yes  School Has a SAC/Parent Advisory  Group That Meets Regularly
<ul> <li>Meeting Target and Improving from Prior Year</li> <li>Meeting Target but Not Improving from Prior Year</li> <li>Not Meeting Target but Improving from Prior Year</li> <li>Not Meeting Target and Not Improving from Prior Year</li> </ul>	Number of SAC/Parent Advisory Group Meetings

Guardrail 4 - Addressing Racist Practices School Code 6350 School Name Samuel Pennypacker School

Guardrail 4: Our students' potential will not be limited by practices that perpetuate systemic racism and hinder student achievement.

	Suspension	Disproprotion	ality	% of Students	% of Students Receiving Zero Out-of-School Suspensions		
	% of Enrollment (Total Enrollment) (354)		% of Suspensions Given to Each Subgroup	All Students:			
All Students							
American Indian / Alaskan Native	0.3 %	(1)	Data Unavailable	Data Unavailable			
Asian	0.6 %	(2)	Data Unavailable				
Black / African American	94.3 %	(314)	Data Unavailable				
Hispanic / Latino	1.8 %	(6)	Data Unavailable				
Multi Racial / Other	1.8 %	(6)	Data Unavailable				
Native Hawaiian / Pacific Islander	0.0 %	(0)	Data Unavailable	% of Students Qual	ified to Attend Special Ad	dmission High Schools	
White	1.2 %	(4)	Data Unavailable	All Students	Black / African American	Hispanic / Latino	
English Learners	0.0 %	(0)	Data Unavailable	3.2 %	3.3 %	Insufficient Sample	
Students with IEPs	20.1 %	(67)	Data Unavailable	<ul> <li>Meeting Target and Improving from Prior Year</li> <li>Meeting Target but Not Improving from Prior Year</li> <li>Not Meeting Target but Improving from Prior Year</li> <li>Not Meeting Target and Not Improving from Prior Year</li> </ul>			
Economically Disadvantaged	76.6 %	(255)	Data Unavailable				